Pittsburg State University

Pittsburg State University Digital Commons

Football Programs, 1916-2013

University Archives

10-2-1982

Emporia State vs. Pittsburg State University

Pittsburg State University

Follow this and additional works at: https://digitalcommons.pittstate.edu/footb

Recommended Citation

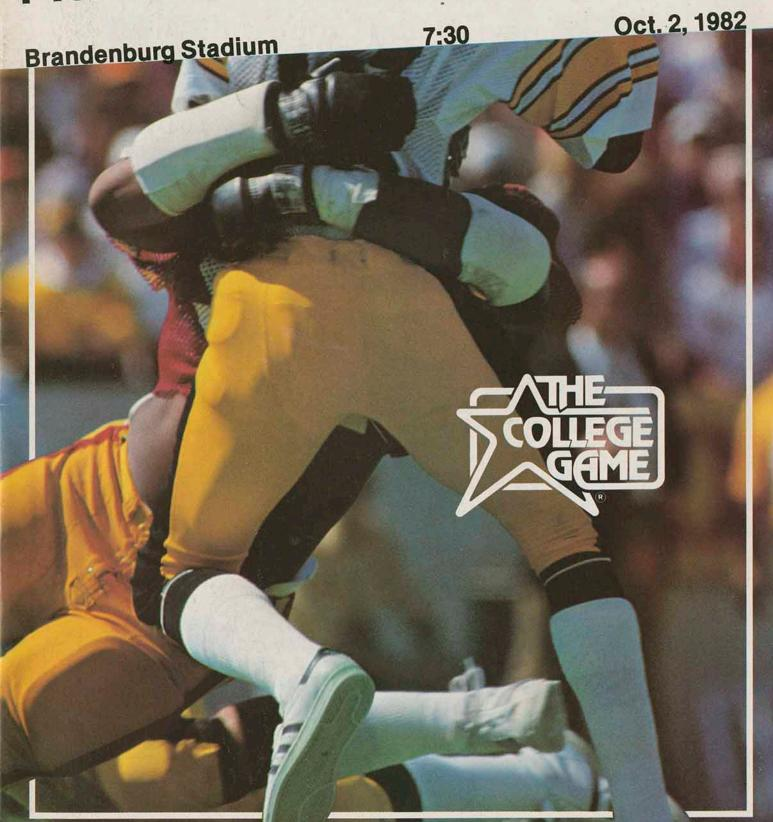
Pittsburg State University, "Emporia State vs. Pittsburg State University" (1982). *Football Programs,* 1916-2013. 117.

https://digitalcommons.pittstate.edu/footb/117

This Book is brought to you for free and open access by the University Archives at Pittsburg State University Digital Commons. It has been accepted for inclusion in Football Programs, 1916-2013 by an authorized administrator of Pittsburg State University Digital Commons. For more information, please contact digitalcommons@pittstate.edu.

Pitt State vs Emporia State

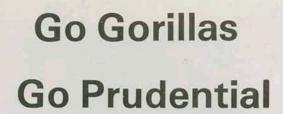
Archives S. K.O. E 26.5710; 9.20/10-2



Go With The Winners



EMBRY



Local Prudential Agents Wish A Winning Season for the Gorillas

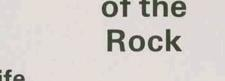


PAT WALTRIP



DICK BREWINGTON

Get A Piece of the Rock





LOFTS



BOB GOLAY

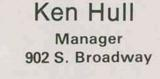
Auto Life Health Homeowners



FRANK VILLAMARIA



A. J. CAVANAUGH



Prudential



O'NEAL



BOB HOFFMAN



HULL



PEARSON

The Gorilla Booster

Official Athletic Program of Pittsburg State University

Price \$1.00 Includes Tax

HOME	AWAY
Pittsburg 43Lincoln U. 0 Oct. 2Emporia State Oct. 23Fort Hays State Nov. 13Missouri Western	Pittsburg 9

Tonight's game between the Gorillas (1-1), and the Hornets (2-1) is the conference opener for both teams.

Pitt State was ranked 13th in the NAIA Division I poll and moving up last week.

Watch for the Gorillas to establish a ground game, with leading rushers Rodney Lewallen and Cebron Robinson, and look for Greg Cobble to catch some aerials from Quarterbacks Nick Motosko and Dan Davenport.

The Hornets are ranked 20th in the NAIA Division poll. They are a pass and run threat with Quarterback Pat Cisper second in the CSIC in total offense.

For the Hornets defensively, watch one of the NAIA Division I interception leaders, Dave Robertson. He has three interceptions after only two games.

GORILLA COACHING STAFF

Bruce Polen, Head Coach
Bill Samuels, Assistant Coach
Greg Lang, Assistant Coach
Frank Crespino, Assistant Coach
Craig Lynch, Assistant Coach
Al Ortolani, Head Trainer
Debbie Jackson, Assistant Trainer

HORNET COACHING STAFF

Bob Seaman, Head Coach Greg Quick, Assistant Coach Brian Byers, Assistant Coach

GORILLA BOOSTERS

Mr. & Mrs. Wayne Allai American Family Insurance Dr. James Armstrong B & L Sheet Metal Baker Printing Ted Barnard Barto's Idle Hour **Bath Funeral Home** Dr. William Beezley Dr. James Bena Dr. Vernon Berkey O. Gene Bicknell Bitner Inc. Boardwalk Supper Club Bob's Grill Bob's Other Place Dr. F. A. Bourgault Dr. Ken Brooks Earl Brown Dr. James Buckles Al Burgert Dr. W. P. Carpino Cash Grain Centennial Abstract Co. Merle Clark Orval Close Dr. Marvin Clothier Dale Conner Crowell Drugs Dr. J. G. Cumiskey Mr. & Mrs. Allen Cunningham Mr. & Mrs. Craig Currier Mr. & Mrs. Gordon Elliott Mike Esterl John Ewing

Col. Ted Flagg Mr. & Mrs. Robert Fleming Roger Fleming Mr. & Mrs. Tom Freeman Frisco Shoe Shop Tony Gasich Dr. Richard Gellender General Machinery Prentice Gudgen Dr. Haderlein Joe Hart Harvest Brand Robert Hilt Dr. Donald Holsinger Dick Horton Dr. Glenn Hough Francis Jean Householder Gene Irvin J & M Service Jerry's Hair Style John's Sports Center Paul Jones Realty Dr. John Kazmierski Mr. Al Kendall Helen Kriegsman Laidler's Nursing Home Loy & Loy Attorneys Edward McNally Roger McWherter Menghini & Menghini Fred Misse Dr. & Mrs. Sam Muller Pete Murry Panneck's Dr. S. Dean Papp

Pittsburg State President Welcomes You



James B. Appleberry

Welcome to Pittsburg State University. Football is an exciting part of our fall activities, and we are glad you joined us for this game.

The PSU Gorillas have a tradition of championship football dating back to 1908. Last year, the Gorillas finished number two in the NAIA! The pride in that accomplishment continues for the team and fans. New players and coaches have joined with the returning members of the team to continue an outstanding program this season.

We hope you share the enthusiasm of the 1982 Gorillas, their new head coach Bruce Polen and his staff. Football and all the other men's and women's intercollegiate sports add another enjoyable dimension to the activities at Pittsburg State University. Our student athletes are an important part of the traditions at Pittsburg State.

Enjoy yourself, and return often.

Pittsburg State Athletic Director and Head Football Coach



Bill Dickey



Bruce Polen

GORILLA BOOSTERS

Dr. John Pappas
Dr. John Peterson
Pinamonti's Retail Liquor
Dr. G. W. Pogson
William Powell
Ramsay's
Augie Rua
David Rua
Mr. & Mrs. Melvin Rupard
W. M. Sailors
Mr. & Mrs. Albert Scherff
Ken Simons
Smith Cycle Center
Mr. & Mrs. Henry Spencer

Fred Spigarelli

Jerry Steele

Superior Printing Mr. & Mrs. James Swearingen Thomas Frame Thomas & Son Tom Thomas Junior Timi Nelson Toburen John B. Towner True Value Home Center Dr. Fred Tweet A. J. Wachter Don Widner Paul Wilbert Gary Wilson Dr. T. Yaghmour Matt Young Dr. Kenneth Zabel



Follow the Gorillas at home or on the road with Sporty 1340 KSEK with Pat Sims and Chris Manning.

Entertainment
King



Pittsburg State Football Staff



Front row: Bill Samuels, Frank Crespino, Bruce Polen, Greg Lang, and Craig Lynch.

Back row: Dave Ketcher, John Pierce, Ron Freeman, Gary Fredericks, Stan Patton, Paul Knight, Willie Fritz, and Phillip Davis.

The Captains



Left to Right: Tom Stringer, Nick Motosko, Charles Lunn, and Mark Kilgore

We Make The Finest Coal Processing Equipment

The McNally Pittsburg Manufacturing Corp.

307 W. 3rd

231-3000

Transit Mixed Concrete

Deliveries

Certified Strength

Radio Dispatched Graded Materials

American Concrete Co.

504 N. Smelter

1981 Second Place NAIA Team.



1981 team boarding plane for National Championship Game against Elon College.

Trainer and Staff



Lecia Irvin, Pam Porter, Steve Hawkins, Al Ortolani, Dianna Ortolani

Neptune Radiator

&

Car

Wash

701 S. Bdwy

231-5540

Eleven

-0-

Six

Drive In

Complete Carry Out

1106 S. Bdwy

231-9440

For The Best
In Television
Entertainment
Turn To

T V 7

KOAM-TV

Television City

231-0400

The Landmark

> Banquet Facilities

Restaurant

2412 S. Bdwy

Athletic Scholarship Drive


The General Athletic Scholarship Drive is the principal fund raising mechanism for the athletic program at Pittsburg State University. All monies raised are used to provide tuition scholarships for deserving student athletes at Pittsburg State University. Community support is essential to the conduct of athletic programs at Pittsburg State University.

The 1982 drive raised approximately \$40,000. During the past six years the amount of money contributed has increased over 100%. Community leadership is the primary ingredient in the success of the drive. Wayne Allai served as overall drive chairman during 1980 with Jim Bishop and John Ewing serving as advance gift cochairmen. These men are successful business and professional leaders in the community and their service to the institution is appreciated by all concerned. All are graduates of Pittsburg State.

Drive Leadership



WAYNE ALLAI General Chairman



JIM BISHOP Advance Gifts Co-Chairman



JOHN EWING Advance Gifts Co-Chairman





Broadway Realty, Inc.

1504 N. Broadway

231-3020

Wayne Allai August Rua

Butch Laidler

Bank In

Frontenac

at

Miners State Bank

"The Friendly Folks"

242 E. McKay

Member F.D.I.C.

Pittsburg State University Athletics

Pittsburg State University has a rich tradition in varsity athletics. The men's and women's programs have enjoyed sucess at the conference, district, and national levels.

The athletic programs at Pittsburg State have received good support from the city of Pittsburg and the surrounding area. The Pittsburg University Athletic Department will produce quality teams that are exciting to watch and will earn the support given to them. Your attendance at any or all home contests is appreciated.

Pittsburg State Coaches

Men's	Program
David	Suenram
Men's C	coordinator

Team	Head Coach
Football	Bruce Polen
Basketball	John Hickman
Track and Field	David Suenram
Cross Country	David Suenram

Women's Program Joan Warrington Women's Coordinator

Team .	Head Coach
Volleyball	Joan Warrington
Basketball	Barb Crill
Softball	Mary Nutter
Track and Field	Rick Hollingsworth
	Rick Hollingsworth

CROSS COUNTRY SCHEDULE (Tentative)-1982

DATE	MEET	SITE	TIME
Sept. 17	Wichita State Invitational	Wichita	5:00
Sept. 24	VS. Emporia State	Pittsburg	5:00
Oct. 2	So. West Mo. State Inv.	Springfield	
Oct. 9	VS. So. West. Mo. St.	Pittsburg	11:30
Oct. 16	So. West. Mo. St. Inv.	Springfield	11:00
Oct. 23	Pittsburg State Inv.	Pittsburg	11:00
Oct. 30	Southwestern Inv.	Winfield	11:00
Nov. 6	CSIC Championship	Emporia	11:00
Nov. 13	NAIA District 10	Winfield	
	Championship		
Nov. 20	NAIA National	Kenosha, WI	11:00

Championship

WOMEN'S CROSS COUNTRY SCHEDULE-1982

DATE	MEET	SITE	TIME
Sept. 17	Shocker Classic	Wichita	5:00
Oct. 1	Missouri Invitational	Columbia	5:00
Oct. 8	Bethany Invitational	Lindsborg	4:00
Oct. 16	Southwest MO State Inv.	Springfield	3.54
Oct. 23	Pitt State Invitational	Pittsburg	
Oct. 30	KS Intercollegiate Meet	Winfield	
Nov. 6	CSIC Conference	Emporia	
Nov. 13	District 10	Winfield	
Nov. 20	NAIA Nationals	Kenosha, WI	

WOMEN'S VOLLEYBALL SCHEDULE

Day & Date	Opponent	Site	Time
Sept. 10-11	Gussie Invitational (12 teams)	Home	5:00
Sept. 15	Coffeyville	Away	6:00
Sept. 17-18	MO Southern Invitational	Away	1:00
Sept. 21	Drury, Tulsa & Baker Univ.	Home	6:30
Sept. 24-25	CSIC Volleyball (Wayne)	Away	7:30
Sept. 28	Labette County JUCO	Away	6:00
Oct. 1-2	Northwest Missouri	Away	
Oct. 5	Missouri Southern	Away	7:00
Oct. 8-9	CSIC Volleyball (Ft. Hays)	Away	7:30
Oct. 12	Avila	Away	
Oct. 15-16	Missouri Western	Away	
Oct. 19	Missouri Southern	Home	7:00
Oct. 22-23	CSIC Volleyball (St. Joe)	Away	7:30
Oct. 26	Baker University	Away	6:30
Oct. 29	Univ. of OK vs Emporia	Home	2:00
TOTAL STATE	Univ. of OK vs PSU	Home	3:30
Oct. 29-30	CSIC Volleyball (PSU)	Home	6:00
Nov. 5-6	District 10 Volleyball (Ft. Hays)	Away	0.00

Go

Big Red

Joplin
Supply Co.

201 N. Joplin

231-3110

Bob Dittman
Insurance
Agency

121 W. 5th


231-3660

ALL SUCCESS
to the
GORILLAS

The Morning Sun

701 N. Locust

231-2600





Go Gorillas

Pittsburg Midway Coal Co.

107 W. 11th

231-8970

Pittcraft Printing Inc.

104 N. Locust

231-6200

Win

Gorillas

Guy's Shop

The Mall 502 N. Bdwy 231-7430 232-2480

Pepsi-Cola Bottling Company

1211 N. Bdwy

Central States Intercollegiate Conference

The CSIC was formed in 1976-77 after the break-up of the Great Plains Athletic Conference. Ft. Hays, Pittsburg, Emporia, Washburn, and Kearney were members of the GPAC. Wayne State, Missouri Western, and Missouri Southern were added to form the new conference. All members have a national affiliation with the NAIA.

In the six years of its existance the CSIC has proven to be one of the strongest athletic conferences within the NAIA structure. During the 1981-82 school year several athletic teams from CSIC schools ranked among the top ten in NAIA National Competition. This included a second place national finish by the Pitt State football squad and a seventh place finish in men's outdoor track. The 1982 school year promises to be another outstanding year for conference schools at the national level.



COLICOI
Emporia State University
Ft. Hays State University
Kearney State College
Mo. S. State College
Mo. W. State College
Pittsburg State University
Washburn University
Wayne State College

School

Location Enr	ollmen
Emporia, Kansas	6,000
Hays, Kansas	5,000
Kearney, Nebraska	5,500
Joplin, Missouri	3,800
St. Joseph, Missouri	3,700
Pittsburg, Kansas	5,000
Topeka, Kansas	6,500
Wayne, Nebraska	2,000

Alumni Follow The Team



Go

Gorillas

Go

Michelin

"X"

Radial

Tires

Mid America
Federal
Saving & Loan

Pittsburg

Parsons

Beasley's

Inc.

822 N. Bdwy

231-6600

BOWL

Snack Bar

at the

Pro Shop

Holiday Lanes

Lounge

2406 N. Bdwy

Gorilla Spotlight



McCleod Defensive



Cobble



Antonisse Specialty

Jeff McCleod, Miami, FL defensive tackle, Greg Cobble, Pratt, KS wide receiver, and Bill Antonisse, Tulsa, OK field goal and extra point kicker, are PSU's latest Players of the Week.

McCleod, a senior, brought down ten Miner runners, including two unassisted tackles, in the Gorillas' last outing Sept. 18. The 6-2, 255-pound lineman also sacked the Rolla ballcarrier twice for nine lost yards.

Cobble, a junior, has a 70.5-yard per game pass reception record with 141 yards on five catches, including a 41-yarder in PSU's opener Sept. 11. He is 5-11 and weighs 180 pounds.

Antonisse is a 6-1, 180-pounder freshman. So far this season, he has four points on a field goal in his debut against Lincoln University, and an extra point conversion in the Rolla game.

Win

Gorillas

Pitzer

Products

Inc.

2902 N. Old Rouse

232-2670

The
Heritage
Agency

for Real Estate

915 N. Bdwy

231-8390

Oler & Cox, Chartered

CERTIFIED PUBLIC ACCOUNTANTS 2809 NORTH BROADWAY P.O. BOX 1448 PITTSBURG, KANSAS 66762

TELEPHONE: (316) 231-7380

RICHARD A. OLER, C.P.A. JAMES L. COX, C.P.A.

ERNEST E. CASEY, C.P.A. HOLLY N. HURLEY, C.P.A. Need

A

Prescription

Filled

See

Arma Drug

Arma, Kansas

Dunhill of Joplin Inc.

Go

Gorillas

Go

Marrone's

109 N. Pine

231-6610

Need Something Built

See

Askins
Construction

Rt. 4

231-2850

WIN GORILLA'S WIN

> Migdonio Seidler and Associates

408 N. Walnut

Midwest Sales Inc.

RICHARD H. LASWELL LARRY R. LASWELL

Bottenfield Bldg. 503 N. Walnut

231-9218



- * Colorful T-shirts, jackets, and jerseys
- * Over 500 super transfers
- * Custom screen printing
- * Over 40 ways to personalize T-shirts
- * Reasonable prices & great service
- * We love monkey business!

Go Get 'Em Gorillas!

PHASE I

202 E. McKay ● Frontenac, Kansas Phone 232-9240 Jim
Radell
Construction

Co.

Cumulative Football Statistics

FIRST DOWNS 35 25 by rushing. 15 7 by passing. 17 12 by penalty. 3 6 NUMBER ATTEMPTS RUSHING. 100 65 yards gained rushing. 285 92 yards lost rushing. 266 -130 NET YARDS RUSHING. 374 14 average per game. 187 7 average per rushing. 3.74 -22 NET YARDS PASSING. 422 291 passes attempted. 48 59 passes completed. 23 31 had intercepted. 4 22 average per game. 211 145.5 average per game. 211 145.5 average per game. 398 124 TOTAL OFFENSIVE PLAYS. 148 124 TOTAL OFFENSIVE PLAYS. 149 155 average per game. 398 155 average per game. 398 155 INTERCEPTIONS. 18-193 9-111 NUMBER OF PUNTS/YARDS/AVERAGE. 6-218-36.3 14-474-33.9 INTERCEPTIONS. 2 4 yards returned. 3 43 average per return. 1.5 10.75 touchdowns. 0 1 PUNT RETURNS. 8 2 yards returned. 24 15 average per return. 3 7.5 touchdowns. 0 0 CICKOFF RETURNS. 7 7 Yards returned. 883 134 average per return. 11.9 19.1 touchdowns. 0 0 TOTAL RETURNS/YARDAGE. 22-110 18-192 average per return. 19.9 by rashing. 7 2 by passing. 0 0 0 TOTAL RETURNS/YARDAGE. 22-110 18-192 average per return. 0 1 EXTRA POINTS/ATTEMPTS. 5-7 3.3 kicking/attempts. 5-7 3.3 cother attempts. 0-0 0-0 FIELD GOALS/ATTEMPTS. 1-2 0-0		PITT STATE	OPPONENTS
by rushing. 15 7 by passing. 17 12 by penalty. 3 66 NUMBER ATTEMPTS RUSHING. 100 65 yards gained rushing. 285 92 yards lost rushing. -26 -130 NET YARDS RUSHING. 374 14 average per game. 187 7 average per Tashing. 3.74 -22 NET YARDS PASSING. 422 291 passes attempted. 48 59 passes completed. 23 31 had intercepted. 4 2 average per game. 211 145.5 average per game. 211 145.5 average per game. 398 155 average per Jame. 398 155 average per Jame. 398 155 average per Jame.	FIRST DOWNS		
by penalty			
by penalty. 3 6 NUMBER ATTEMPTS RUSHING. 100 65 yards gained rushing. 285 92 yards lost rushing. -26 -130 NET YARDS RUSHING. 374 14 average per game. 187 7 average per rushing. 3.74 -22 NET YARDS PASSING. 422 291 passes attempted. 48 59 passes completed. 23 31 had intercepted. 4 2 average per game. 211 145.5 average per game. 318.3 9.4 TOTAL OFFENSIVE PLAYS. 148 124 TOTAL OFFENSIVE PLAYS. 18-19 305 average per play. 5.4 2.5			
NUMBER ATTEMPTS RUSHING. 100 65 yards gained rushing. 285 92 yards lost rushing. -26 -130 NET YARDS RUSHING. 374 14 average per game. 187 7 average per rushing. 3.74 -22 NET YARDS PASSING. 422 291 passes attempted. 48 59 passes completed. 23 31 had intercepted. 4 2 average per game. 211 145.5 average per completion. 18.3 9.4 TOTAL OFFENSIVE PLAYS. 148 124 TOTAL OFFENSIVE PLAYS. 148 124 TOTAL OFFENSIVE (net yards). 796 305 average per game. 398 155 average per play. 5.4 2.5	by penalty		
yards gained rushing. 285 92 yards lost rushing. -26 -130 NET YARDS RUSHING. 374 14 average per game. 187 7 average per rushing. 3,74 -22 NET YARDS PASSING. 422 291 passes attempted. 48 59 passes completed. 23 31 had intercepted. 4 2 average per game. 211 145.5 average per game. 211 145.5 average per game. 305 394 TOTAL OFFENSE (net yards). 796 305 average per game. 398 155 average per game. 398 155 average per play. 5.4 2.5 FUMBLES—NUMBERILOST. 8-3 7-4 PENALTIES—NUMBERIVARDS 18-193 9-111 NUMBER OF PUNTS/YARDS/AVERAGE. 6-218-36.3 14-474-33.9 INTERCEPTIONS 2 4 yards returned. 3 43 <td></td> <td></td> <td></td>			
yards lost rushing. -26 -130 NET YARDS RUSHING. 374 14 average per game. 187 7 average per rushing. 3.74 -22 NET YARDS PASSING. 422 291 passes attempted. 48 59 passes completed. 23 31 had intercepted. 4 2 average per game. 211 145.5 average per game. 211 145.5 average per completion. 18.3 9.4 TOTAL OFFENSIVE PLAYS. 148 124 TOTAL OFFENSIVE PLAYS. 18-19 305 average per pame. 398 155 average per Jus. 5.4 2.5 FUMBLES-NUMBERI/LOST. 8-3 <td< td=""><td></td><td></td><td></td></td<>			
NET YARDS RUSHING. 374 14 average per game. 187 7 average per rushing. 3,74 -22 NET YARDS PASSING. 422 291 passes attempted. 48 59 passes completed. 23 31 had intercepted. 4 2 average per game. 211 145.5 average per completion. 18.3 9.4 TOTAL OFFENSIVE PLAYS. 148 124 TOTAL OFFENSIVE PLAYS. 148 124 TOTAL OFFENSIVE PLAYS. 148 124 TOTAL OFFENSIVE (net yards). 796 305 average per game. 398 155 average per play. 5.4 2.5 FUMBLES. NUMBER/LOST. 8.3 14.474.43.9 INTERCEPTIONS. 2	vards lost rushing		
average per game. 187 7 average per rushing. 3.74 22 NET YARDS PASSING. 422 291 passes attempted. 48 59 passes completed. 23 31 had intercepted. 4 2 average per game. 211 145.5 average per completion. 18.3 9.4 TOTAL OFFENSIVE PLAYS. 148 124 TOTAL OFFENSE (net yards). 796 305 average per game. 398 155 average per play. 5.4 2.5 FUMBLES—NUMBER/LOST. 8-3 7-4 PENALTIES—NUMBER/YARDS 18-193 9-11 INTERCEPTIONS. 2 4 yards returned. 3 43 average per return. 1.5 10.75 touchdowns. 0 0 yards returned. 24 15 average per return. 3 7.5 touchdowns. 0 0 KICKOFF RET	NET YARDS RUSHING		
average per rushing. 3.74 -22 NET YARDS PASSING 422 291 passes attempted. 48 59 passes completed. 23 31 had intercepted. 4 22 average per game. 211 145.5 average per completion. 18.3 9.4 TOTAL OFFENSIVE PLAYS. 148 124 TOTAL OFFENSIVE PLAYS. 148 124 TOTAL OFFENSE (net yards). 796 305 average per game. 398 155 average per play. 5.4 2.5 everage per play. 5.4 2.5 FUMBLES—NUMBER/LOST. 8.3 7.4 PENALTIES—NUMBER/YARDS. 18.193 9.111 NUMBER OF PUNTS/YARDS/AVERAGE. 6-218-36.3 14-474-33.9 INTERCEPTIONS. 2 4 3.3 average per return. 1.5 10.75 touchdowns. 0 1 PUNT RETURNS. 8 2 yards returned. 24 15 average per return. 24 15 average per return. 3 7.5 touchdowns. 0 0 KICKOFF RETURNS. 7 7 7 yards returned. 83 134 average per return. 11.9 19.1 touchdowns. 0 0 O KICKOFF RETURNS/YARDAGE. 22-110 18-192 average per return. 5 10.66 TOUCHDOWNS 7 3 by rushing. 7 2 by passing. 0 0 0 Dy return. 0 1 EXTRA POINTS/ATEMPTS. 5-7 3.3 kicking/attempts. 5-7 3-3 kicking/attempts. 5-7 3-3 other attempts. 0-0 FIELD GOALS/ATTEMPTS. 1-2 O-0 TOTAL POINTS. 52 21			
NET YARDS PASSING 422 291 passes attempted 48 59 passes completed 23 31 had intercepted 4 2 average per game 211 145.5 average per completion 18.3 9.4 TOTAL OFFENSIVE PLAYS 148 124 TOTAL OFFENSE (net yards) 796 305 average per game 398 155 average per play 5.4 2.5 FUMBLES—NUMBER/LOST 8-3 7-4 PENALTIES—NUMBER/YARDS 18-193 9-111 NUMBER OF PUNTS/YARDS/AVERAGE 6-218-36.3 14-474-33.9 INTERCEPTIONS 2 4 yards returned 3 43 average per return 1.5 10.75 touchdowns 0 1 PUNT RETURNS 8 2 yards returned 83 134 average per return 11.9 19.1 touchdowns 0 0 NCKOFF	average per rushing		
passes completed. 48 59 passes completed. 23 31 had intercepted. 4 2 average per game. 211 145.5 average per completion. 18.3 9.4 TOTAL OFFENSIVE PLAYS. 148 124 TOTAL OFFENSE (net yards). 796 305 average per game. 398 155 average per play. 5.4 2.5 FUMBLES—NUMBER/LOST. 8-3 7-4 PENALTIES—NUMBER/LOST. 8-3 7-4 PENALTIES—NUMBER/LOST. 8-3 9-111 NUMBER OF PUNTS/YARDS/AVERAGE. 6-218-36.3 14-474-33.9 INTERCEPTIONS. 2 4 yards returned. 3 43 average per return. 1.5 10.75 touchdowns. 0 1 PUNT RETURNS. 8 2 yards returned. 24 15 average per return. 3 7.5 touchdowns. 0 0	NET YARDS PASSING		
passes completed. 23 31 had intercepted. 4 2 average per game. 211 145.5 average per completion. 18.3 9.4 TOTAL OFFENSIVE PLAYS. 148 124 TOTAL OFFENSE (net yards). 796 305 average per game. 398 155 average per play. 5.4 2.5 FUMBLES—NUMBER/LOST. 8-3 7-4 PENALTIES—NUMBER/YARDS 18-193 9-111 NUMBER OF PUNTS/YARDS/AVERAGE. 6-218-36.3 14-474-33.9 INTERCEPTIONS. 2 4 yards returned. 3 43 average per return. 1.5 10.75 touchdowns. 0 1 PUNT RETURNS. 8 2 yards returned. 24 15 average per return. 3 7.5 touchdowns. 0 0 KICKOFF RETURNS. 7 7 yards returned. 83 134 <t< td=""><td>passes attempted</td><td></td><td></td></t<>	passes attempted		
had intercepted. 4 2 average per game 211 145.5 average per completion. 18.3 9.4 TOTAL OFFENSIVE PLAYS. 1448 124 TOTAL OFFENSE (net yards). 796 305 average per game. 398 155 average per play. 5.4 2.5 FUMBLES—NUMBERI/LOST. 8-3 7-4 PENALTIES—NUMBERI/LOST. 8-3 7-4 PENALTIES—NUMBERI/LOST. 8-3 9-111 NUMBER OF PUNTS/YARDS/AVERAGE. 6-218-36.3 14-474-33.9 INTERCEPTIONS. 2 4 yards returned. 3 43 average per return. 1.5 10.75 touchdowns. 0 1 PUNT RETURNS. 8 2 yards returned. 24 15 average per return. 3 7.5 touchdowns. 0 0 KICKOFF RETURNS. 7 7 yards returned. 83 134	passes completed		
average per game. 211 145.5 average per completion. 18.3 9.4 TOTAL OFFENSIVE PLAYS. 148 124 TOTAL OFFENSE (net yards). 796 305 average per game. 398 155 average per play. 5.4 2.5 FUMBLES—NUMBERIOST. 8-3 7-4 PENALTIES—NUMBERIYARDS 18-193 9-111 NUMBER OF PUNTS/YARDS/AVERAGE. 6-218-36.3 14-474-33.9 INTERCEPTIONS. 2 4 yards returned. 3 43 average per return. 1.5 10.75 touchdowns. 0 1 PUNT RETURNS. 8 2 yards returned. 24 15 average per return. 3 7.5 touchdowns. 0 0 KICKOFF RETURNS. 7 7 yards returned. 83 134 average per return. 11.9 19.1 touchdowns. 0 0 <t< td=""><td>had intercepted</td><td></td><td></td></t<>	had intercepted		
average per completion 18.3 9.4 TOTAL OFFENSIVE PLAYS 148 124 TOTAL OFFENSE (net yards) 796 305 average per game 398 155 average per play 5.4 2.5 FUMBLES—NUMBER/LOST 8-3 7-4 PENALTIES—NUMBER/YARDS 18-193 9-111 NUMBER OF PUNTS/YARDS/AVERAGE 6-218-36.3 14-474-33.9 INTERCEPTIONS 2 4 yards returned 3 43 average per return 1.5 10.75 touchdowns 0 1 PUNT RETURNS 8 2 yards returned 24 15 average per return 3 7.5 touchdowns 0 0 KICKOFF RETURNS 7 7 yards returned 83 134 average per return 11.9 19.1 touchdowns 0 0 0 0 0 TOTAL RETURNSYARDAGE		and the second s	
TOTAL OFFENSIVE PLAYS 148 124 TOTAL OFFENSE (net yards) 796 305 average per game 398 155 average per play 5.4 2.5 FUMBLES—NUMBER/LOST 8-3 7-4 PENALTIES—NUMBER/YARDS 18-193 9-111 NUMBER OF PUNTS/YARDS/AVERAGE 6-218-36.3 14-474-33.9 INTERCEPTIONS 2 4 yards returned 3 43 average per return 1.5 10.75 touchdowns 0 1 PUNT RETURNS 8 2 yards returned 24 15 average per return 3 7.5 touchdowns 0 0 KICKOFF RETURNS 7 7 yards returned 83 134 average per return 11.9 19.1 touchdowns 0 0 TOTAL RETURNSYARDAGE 22-110 18-192 average per return 5 10.66 TOUCHDOWNS <td></td> <td></td> <td></td>			
TOTAL OFFENSE (net yards) 796 305 average per game 398 155 average per play 5.4 2.5 FUMBLES—NUMBER/LOST 8-3 7-4 PENALTIES—NUMBER/YARDS 18-193 9-111 NUMBER OF PUNTS/YARDS/AVERAGE 6-218-36.3 14-474-33.9 INTERCEPTIONS 2 4 yards returned 3 43 average per return 1.5 10.75 touchdowns 0 1 PUNT RETURNS 8 2 yards returned 24 15 average per return 3 7.5 touchdowns 0 0 KICKOFF RETURNS 7 7 yards returned 83 134 average per return 11.9 19.1 touchdowns 0 0 0 0 0 TOTAL RETURNS/YARDAGE 22-110 18-192 average per return 5 10.66 TOUCHDOWNS 7	TOTAL OFFENSIVE PLAYS		
average per game. 398 155 average per play. 5.4 2.5 FUMBLES—NUMBER/LOST 8-3 7-4 PENALTIES—NUMBER/YARDS 18-193 9-111 NUMBER OF PUNTS/YARDS/AVERAGE 6-218-36.3 14-474-33.9 INTERCEPTIONS 2 4 yards returned 3 43 average per return 1.5 10.75 touchdowns 0 1 PUNT RETURNS 8 2 yards returned 24 15 average per return 3 7.5 touchdowns 0 0 KICKOFF RETURNS 7 7 yards returned 83 134 average per return 11.9 19.1 touchdowns 0 0 TOTAL RETURNS/YARDAGE 22-110 18-192 average per return 5 10.66 TOUCHDOWNS 7 3 by rushing 7 2 by passing 0 0 by return 0 1 EXTRA			
average per play. 5.4 2.5 FUMBLES—NUMBER/LOST. 8-3 7-4 PENALTIES—NUMBER/YARDS 18-193 9-111 NUMBER OF PUNTS/YARDS/AVERAGE. 6-218-36.3 14-474-33.9 INTERCEPTIONS 2 4 yards returned. 3 43 average per return. 1.5 10.75 touchdowns 0 1 PUNT RETURNS. 8 2 yards returned. 24 15 average per return. 3 7.5 touchdowns 0 0 KICKOFF RETURNS. 7 7 yards returned. 83 134 average per return. 11.9 19.1 touchdowns 0 0 TOTAL RETURNS/YARDAGE. 22-110 18-192 average per return. 5 10.66 TOUCHDOWNS 7 3 by passing. 0 0 by rushing. 7 2 by passing. 0 0 by return. 0 1 E			
FUMBLES—NUMBER/LOST 8-3 7-4 PENALTIES—NUMBER/YARDS 18-193 9-111 NUMBER OF PUNTS/YARDS/AVERAGE 6-218-36.3 14-474-33.9 INTERCEPTIONS 2 4 yards returned 3 43 average per return 1.5 10.75 touchdowns 0 1 PUNT RETURNS 8 2 yards returned 24 15 average per return 3 7.5 touchdowns 0 0 KICKOFF RETURNS 7 7 yards returned 83 134 average per return 11.9 19.1 touchdowns 0 0 TOTAL RETURNS/YARDAGE 22-110 18-192 average per return 5 10.66 TOUCHDOWNS 7 3 by rushing 7 2 by passing 0 0 by return 0 1 EXTRA POINTS/ATTEMPTS 5-7 3-3	average per play		
PENALTIES—NUMBER/YARDS 18-193 9-111 NUMBER OF PUNTS/YARDS/AVERAGE 6-218-36.3 14-474-33.9 INTERCEPTIONS 2 4 yards returned 3 43 average per return 1.5 10.75 touchdowns 0 1 PUNT RETURNS 8 2 yards returned 24 15 average per return 3 7.5 touchdowns 0 0 KICKOFF RETURNS 7 7 yards returned 83 134 average per return 11.9 19.1 touchdowns 0 0 TOTAL RETURNS/YARDAGE 22-110 18-192 average per return 5 10.66 TOUCHDOWNS 7 3 by rushing 7 2 by passing 0 0 by return 0 1 EXTRA POINTS/ATTEMPTS 5-7 3-3 kicking/attempts 5-7 3-3	FUMBLES—NUMBER/LOST		
NUMBER OF PUNTS/YARDS/AVERAGE 6-218-36.3 14-474-33.9 INTERCEPTIONS 2 4 yards returned 3 43 average per return 1.5 10.75 touchdowns 0 1 PUNT RETURNS 8 2 yards returned 24 15 average per return 3 7.5 touchdowns 0 0 KICKOFF RETURNS 7 7 yards returned 83 134 average per return 11.9 19.1 touchdowns 0 0 TOTAL RETURNS/YARDAGE 22-110 18-192 average per return 5 10.66 TOUCHDOWNS 7 3 by rushing 7 2 by passing 0 0 by return 0 1 EXTRA POINTS/ATTEMPTS 5-7 3-3 kicking/attempts 5-7 3-3 other attempts 0-0 0-0 FIELD GOALS/ATTEMPTS 1-2 0-0 safety	PENALTIES—NUMBER/YARDS		
INTERCEPTIONS	NUMBER OF PUNTS/YARDS/AVERAGE		
yards returned. 3 43 average per return. 1.5 10.75 touchdowns. 0 1 PUNT RETURNS. 8 2 yards returned. 24 15 average per return. 3 7.5 touchdowns. 0 0 KICKOFF RETURNS. 7 7 yards returned. 83 134 average per return. 11.9 19.1 touchdowns. 0 0 TOTAL RETURNS/YARDAGE. 22-110 18-192 average per return. 5 10.66 TOUCHDOWNS. 7 3 by rushing. 7 2 by passing. 0 0 by return. 0 1 EXTRA POINTS/ATTEMPTS. 5-7 3-3 kicking/attempts. 5-7 3-3 other attempts. 0-0 0-0 FIELD GOALS/ATTEMPTS. 1-2 0-0 safety. 1 0 TOTAL POINTS. 52 21			
average per return 1.5 10.75 touchdowns 0 1 PUNT RETURNS 8 2 yards returned 24 15 average per return 3 7.5 touchdowns 0 0 KICKOFF RETURNS 7 7 yards returned 83 134 average per return 11.9 19.1 touchdowns 0 0 TOTAL RETURNS/YARDAGE 22-110 18-192 average per return 5 10.66 TOUCHDOWNS 7 3 by rushing 7 2 by passing 0 0 by return 0 1 EXTRA POINTS/ATTEMPTS 5-7 3-3 kicking/attempts 5-7 3-3 other attempts 0-0 0-0 FIELD GOALS/ATTEMPTS 1-2 0-0 safety 1 0 TOTAL POINTS 52 21			
touchdowns 0 1 PUNT RETURNS 8 2 yards returned 24 15 average per return 3 7.5 touchdowns 0 0 KICKOFF RETURNS 7 7 yards returned 83 134 average per return 11.9 19.1 touchdowns 0 0 TOTAL RETURNS/YARDAGE 22-110 18-192 average per return 5 10.66 TOUCHDOWNS 7 3 by rushing 7 2 by passing 0 0 by return 0 1 EXTRA POINTS/ATTEMPTS 5-7 3-3 kicking/attempts 5-7 3-3 other attempts 0-0 0-0 FIELD GOALS/ATTEMPTS 1-2 0-0 safety 1 0 TOTAL POINTS 52 21	average per return		
PUNT RETURNS 8 2 yards returned 24 15 average per return 3 7.5 touchdowns 0 0 KICKOFF RETURNS 7 7 yards returned 83 134 average per return 11.9 19.1 touchdowns 0 0 TOTAL RETURNS/YARDAGE 22-110 18-192 average per return 5 10.66 TOUCHDOWNS 7 3 by rushing 7 2 by passing 0 0 by return 0 1 EXTRA POINTS/ATTEMPTS 5-7 3-3 kicking/attempts 5-7 3-3 other attempts 0-0 0-0 FIELD GOALS/ATTEMPTS 1-2 0-0 safety 1 0 TOTAL POINTS 52 21	touchdowns		
yards returned. 24 15 average per return. 3 7.5 touchdowns. 0 0 KICKOFF RETURNS. 7 7 yards returned. 83 134 average per return. 11.9 19.1 touchdowns. 0 0 TOTAL RETURNS/YARDAGE. 22-110 18-192 average per return. 5 10.66 TOUCHDOWNS. 7 3 by rushing. 7 2 by passing. 0 0 by return. 0 1 EXTRA POINTS/ATTEMPTS. 5-7 3-3 kicking/attempts. 5-7 3-3 other attempts. 0-0 0-0 FIELD GOALS/ATTEMPTS. 1-2 0-0 safety. 1 0 TOTAL POINTS. 52 21	PUNT RETURNS	Market Company	
average per return. 3 7.5 touchdowns 0 0 KICKOFF RETURNS. 7 7 yards returned. 83 134 average per return. 11.9 19.1 touchdowns 0 0 TOTAL RETURNS/YARDAGE. 22-110 18-192 average per return. 5 10.66 TOUCHDOWNS. 7 3 by rushing. 7 2 by passing. 0 0 by return. 0 1 EXTRA POINTS/ATTEMPTS. 5-7 3-3 other attempts. 0-0 0-0 FIELD GOALS/ATTEMPTS. 1-2 0-0 safety. 1 0 TOTAL POINTS. 52 21	yards returned		
touchdowns 0 0 KICKOFF RETURNS 7 7 yards returned 83 134 average per return 11.9 19.1 touchdowns 0 0 TOTAL RETURNS/YARDAGE 22-110 18-192 average per return 5 10.66 TOUCHDOWNS 7 3 by rushing 7 2 by passing 0 0 by return 0 1 EXTRA POINTS/ATTEMPTS 5-7 3-3 kicking/attempts 5-7 3-3 other attempts 0-0 0-0 FIELD GOALS/ATTEMPTS 1-2 0-0 safety 1 0 TOTAL POINTS 52 21			
KICKOFF RETURNS 7 7 yards returned 83 134 average per return 11.9 19.1 touchdowns 0 0 TOTAL RETURNS/YARDAGE 22-110 18-192 average per return 5 10.66 TOUCHDOWNS 7 3 by rushing 7 2 by passing 0 0 by return 0 1 EXTRA POINTS/ATTEMPTS 5-7 3-3 kicking/attempts 5-7 3-3 other attempts 0-0 0-0 FIELD GOALS/ATTEMPTS 1-2 0-0 safety 1 0 TOTAL POINTS 52 21			
yards returned 83 134 average per return 11.9 19.1 touchdowns 0 0 TOTAL RETURNS/YARDAGE 22-110 18-192 average per return 5 10.66 TOUCHDOWNS 7 3 by rushing 7 2 by passing 0 0 by return 0 1 EXTRA POINTS/ATTEMPTS 5-7 3-3 kicking/attempts 5-7 3-3 other attempts 0-0 0-0 FIELD GOALS/ATTEMPTS 1-2 0-0 safety 1 0 TOTAL POINTS 52 21			
average per return. 11.9 19.1 touchdowns 0 0 TOTAL RETURNS/YARDAGE. 22-110 18-192 average per return. 5 10.66 TOUCHDOWNS 7 3 by rushing. 7 2 by passing. 0 0 by return. 0 1 EXTRA POINTS/ATTEMPTS 5-7 3-3 kicking/attempts 5-7 3-3 other attempts 0-0 0-0 FIELD GOALS/ATTEMPTS 1-2 0-0 safety 1 0 TOTAL POINTS 52 21		83	
touchdowns 0 0 TOTAL RETURNS/YARDAGE 22-110 18-192 average per return 5 10.66 TOUCHDOWNS 7 3 by rushing 7 2 by passing 0 0 by return 0 1 EXTRA POINTS/ATTEMPTS 5-7 3-3 kicking/attempts 5-7 3-3 other attempts 0-0 0-0 FIELD GOALS/ATTEMPTS 1-2 0-0 safety 1 0 TOTAL POINTS 52 21			
TOTAL RETURNS/YARDAGE 22-110 18-192 average per return 5 10.66 TOUCHDOWNS 7 3 by rushing 7 2 by passing 0 0 by return 0 1 EXTRA POINTS/ATTEMPTS 5-7 3-3 kicking/attempts 5-7 3-3 other attempts 0-0 0-0 FIELD GOALS/ATTEMPTS 1-2 0-0 safety 1 0 TOTAL POINTS 52 21		0	0
TOUCHDOWNS 7 3 by rushing 7 2 by passing 0 0 by return 0 1 EXTRA POINTS/ATTEMPTS 5-7 3-3 kicking/attempts 5-7 3-3 other attempts 0-0 0-0 FIELD GOALS/ATTEMPTS 1-2 0-0 safety 1 0 TOTAL POINTS 52 21		22-110	18-192
TOUCHDOWNS 7 3 by rushing 7 2 by passing 0 0 by return 0 1 EXTRA POINTS/ATTEMPTS 5-7 3-3 kicking/attempts 5-7 3-3 other attempts 0-0 0-0 FIELD GOALS/ATTEMPTS 1-2 0-0 safety 1 0 TOTAL POINTS 52 21	average per return	5	10.66
by rushing. 7 2 by passing. 0 0 by return. 0 1 EXTRA POINTS/ATTEMPTS. 5-7 3-3 kicking/attempts. 5-7 3-3 other attempts. 0-0 0-0 FIELD GOALS/ATTEMPTS. 1-2 0-0 safety. 1 0 TOTAL POINTS. 52 21	TOUCHDOWNS		3
by passing. 0 0 by return. 0 1 EXTRA POINTS/ATTEMPTS. 5-7 3-3 kicking/attempts. 5-7 3-3 other attempts. 0-0 0-0 FIELD GOALS/ATTEMPTS. 1-2 0-0 safety. 1 0 TOTAL POINTS. 52 21	by rushing	7	
by return. 0 1 EXTRA POINTS/ATTEMPTS. 5-7 3-3 kicking/attempts. 5-7 3-3 other attempts. 0-0 0-0 FIELD GOALS/ATTEMPTS. 1-2 0-0 safety. 1 0 TOTAL POINTS. 52 21		0	
EXTRA POINTS/ATTEMPTS 5-7 3-3 kicking/attempts 5-7 3-3 other attempts 0-0 0-0 FIELD GOALS/ATTEMPTS 1-2 0-0 safety 1 0 TOTAL POINTS 52 21		0	1
other attempts 0-0 0-0 FIELD GOALS/ATTEMPTS 1-2 0-0 safety 1 0 TOTAL POINTS 52 21	EXTRA POINTS/ATTEMPTS	5-7	3-3
other attempts 0-0 0-0 FIELD GOALS/ATTEMPTS 1-2 0-0 safety 1 0 TOTAL POINTS 52 21	kicking/attempts	5-7	3-3
FIELD GOALS/ATTEMPTS 1-2 0-0 safety 1 0 TOTAL POINTS 52 21	other attempts	0-0	
safety 1 0 TOTAL POINTS 52 21		1-2	
TOTAL POINTS		1	
average per game	TOTAL POINTS	52	21
	average per game	26	10.5

Gorilla Roster

					577.7	
No.	Name	Ht.	Wt.	Pos.	Class	Hometown
6	Steve Dickey	6'1"	195	WR	JR	Pittsburg, KS
7	Kevin Laforge	6'10"	180	SS	FR	Pittsburg, KS
8	Mike Smith	5'11"	173	QB	FR	Roberts, IL
9	Jon Ryan	5'10"	160	WR	FR	Pittsburg, KS
10	G. C. Neloms	6'0''	190	WR	SR	Wichita, KS
11	Danny Davenport	6'2"	185	QB	SR	Girard, KS
12	Nick Motosko	6'0"	180	QB	SR	Youngstown, OH
13	Kurt Deruy	6'0"	180	SS	SR	Newton, KS
14	Joe Smith	5'11"	170	CB	JR	Pittsburg, KS
15	Kevin Stewart	6'0''	194	QB	FR	Harrisonville, MO
17	Greg Cobble	6'1"	180	WR	JR	Pratt, KS
18	Bob McNellis	5'11"	175	QB	FR	Kansas City, KS
19	Keith King	5'11"	176	CB	FR	Kansas City, MO
20	Melvin Foxx	5'10"	170	CB	JR	Pittsburg, KS
22	Cebron Robinson	5'11"	185	RB	JR	Kansas City, MO
25	John Pringle	6'0''	180	CB	SR	Miami, FL
26	Gregg Garrett	6'0''	185	SS	SO	Altamont, KS
30	Willie Brown	6'0''	190	RB	SO	Beggs, OK
31	Alvin Robertson	6'0''	180	CB	SR	Pleasanton, KS
32	Joe Alexander	5'11"	185	WR	SR	Frontenac, KS
33	Brent Smothermon	5'11"	185	RB	SR	Osai, KS
34	Howard Walker	6'1"	185	FS	JR	Grandview, MO
35	Frank McLaurin	6'0"	190	* SS	SR	Belton, MO
36	Mike Kelley	6'0''	190	RB	FR	Bonner Springs, KS
38	Willie Crowley	6'4''	215	LB	SO	Deland, FL
39	Kip Nield	6'2"	190	FS	FR	Pittsburg, KS
40	Rodney Lewallen	6'0''	200	RB	SO	Wichita, KS
41	Raynauld Lunn	5'9"	170	LB	FR	Kansas City, KS
42	Greg Hough	5'11"	205	FB	JR	Pittsburg, KS
43	Mark Dean	5'10"	193	LB	FR	Shawnee Mission, KS
44	Jeff Townsend	5'11"	200	LB	FR	Bolivar, MO
50	Kent Warner	6'1"	225	C	SR	Lee's Summit, MO
51	Tom Beebe	6'2"	220	LB	FR	Kansas City, MO
52	John Stringer	6'2"	225	C	SO	Topeka, KS
53	David Elliot	6'0''	219	C	JR	Fort Scott, KS
54	Tom Stringer	6'4''	265	OT	SR	Topeka, KS
55	Max Dorsey	5'10"	200	DE	SO	Kansas City, KS
56	Mark Kilgore	6'3"	215	LB	SR	Richmond, MO
57	Jeff Hess	6'2"	195	C	FR	Lenexa, KS
58	Chris Grantham	6'1"	195	G	SO	Grandview, MO
60	Mark McGivern	6'0''	205	LB	JR	Topeka, KS
61	Steve Fullerton	5'11"	205	DE	SR	Carthage, MO
62	T. D. Davis	6'0''	205	G	FR	Pratt, KS
63	Steve Seeley	6'0''	220	G	SR	Adrian, MO
64	Leon Miller	6'0''	210	NG	SO	Adrian, MO
65	Barry Maxwell	6'0"	209	LB	FR	Coffeyville, KS
66	Daryl Stark	5'10"	170	G	FR	Riverton, KS
67	Scott Karr	6'4"	245	G	SR	Paola, KS
68	Jeff Kirby	6'0''	220	OT	FR	Bonner Springs, KS
69	Rick Symons	6'0"	190	NG	FR	Cedar Grove, NJ
70	Charles Lunn	5'11"	250	NG	SR SO	Kansas City, KS
71	Curt Kornhaus	5'11"	200	G NG	JR	Ottawa, KS Kansas City, KS
72	Ivan Veselic	5'10"	235 215	LB	SO	Raytown, MO
73	David Young	6'1"				Kansas City, KS
74	Bill Osbern	6'3"	210 258	OT	SR	Kansas City, MO
75	Todd Butler	61011		OT	SO	Bonner Springs, KS
76	Jim Martin	6'3" 6'3"	254 250	DT	SR	Miami, FL
77	Jeff McCleod	6'6''	220	DT	FR	Paola, KS
78	Cecil Robinson	6'5"	220	DT	SO	Bolivar, MO
79	Terry Meyers	5'10"	160	WR	SR	Pittsburg, KS
80	Marvin Foxx	6'1"	180	K	FR	Tulsa, OK
81	Bill Antonisse	5'11"	170	WR	FR	Kansas City, KS
82	Bill Mounkes	5'10"	195	DE	JR	Kansas City, KS
83	Greg Lunn	6'5"	225	TE	SO	Mound City, KS
84	Kris Kehl	6'0''	185	TE	SO	Webb City, MO
85	Bret Gosch	6'2"	205	TE	FR	Dexter, MO
86	Alan Hedrick	6'1"	195	DE	SO	Blue Springs, MO
88	John Wilhoit	6'0''	210	DE	SO	Anamosa, IA
89	Gary Turner	6'0"	190	K	SO	Osawatomie, KS
90	Dave Hammons	6,0,,	195	DE	FR	Shawnee Mission, KS
91	Dan Riley Kevin Kapler	5'11"	218	OT	FR	Baxter Springs, KS
92		6'4"	220	DT	SO	Raytown, MO
93	Mike McCoy	5'9"	180	К	FR	Monett, MO
	Clinton Smith	6'4"	265	DT	JR	Colombus, IN
95 96	George Lawson Sam Pittman	6'0''	205	DE	JR	Grove, OK
99	Paris Long	6'0''	237	DT	JR	Ottawa, KS
30	, wild Long	(300)	57800	2001	1555/	

	Probable Offensive Lineup
86	ALAN HEDRICKTE
75	TODD BUTLEROT
63	STEVE SEELEYOG
50	KENT WARNERC
58	CHRIS GRANTHAMOG
54	TOM STRINGEROT
80	FOXX, 17 COBBLESE
11	DANNY DAVENPORTQB
22	CEBRON ROBINSON RB
40	RODNEY LEWALLEN RB
10	NELOMS, 21 DICKEYFL

PSU

	Probable Defensive Lineup
96	SAM PITTMANDE
77	JEFF McCLEODDT
70	CHARLES LUNNNG
95	GEORGE LAWSONDT
61	FULLERTON, 83 LUNNDE
56	MARK KILGORE QLB
60	MARK McGIVERNSLB
25	JOHN PRINGLECB
31	ALVIN ROBERTSONCB
35	FRANK McLAURINSS
34	HOWARD WALKERFS
	THE RESERVE THE PERSON NAMED IN COLUMN 2 IS NOT THE OWNER.

OFFICALS

Galen Palmer Referee
Kenneth SmithUmpire
Ron BilliardLinesman
Rich AdamsonField Judge
Randall Timi Back Judge

Probable Offensive Lineup

16	MONTY SMITHSE
70	SCOTT TOONLT
62	CORD LAWSLG
72	JEFF ANDERSON C
66	LAWERENCE MARTIN RG
74	MARK HUDDLESTUN RT
43	DOW PRIDEYTE
26	STACY WRIGHTSE
9	PAT CISPERQB
44	MARK POETB
40	MIKE ARMSTRONGFB

ESU

	Probable Defensive Lineup
50	RICH PANCHOOKIANLE
75	TIM SCHUSSLERLT
60	JOHN ARCIDIACONONG
79	BUCK OSHELRT
88	TODD TAYLORRE
52	SCOTT DIEBOLD LB
11	BOB HIGGINSLB
27	DAVE ROBERTSONLC
12	KELLY NUSSERRC
45	BYRON ARBFS
85	JEFF SCHEISSER

Hornet Roster

	110	1110	110	216	, 1	
No.	Name	Ht.	Wt.	Pos.	Class	Hometown
	Kamran Kotobi	5'11"	185	K	SR	Tehran, Iran
3 5 6 7 9	Bob Lee	6'4"	180	QB	FR	Vermillion, KS
6	Pat Stephenson	6'3''	195	. SE	FR	Olpe, KS
7	Bryan Ferguson	6'0''	185	QB	JR SR	Shawnee Mission, KS Lenexa, KS
	Pat Cisper	5'11" 5'10" *	185 160	QB DB	FR	Kansas City,KS
10	Iral Hayes	6'2"	201	OLB	SR	Topeka, KS
11	Bob Higgins Kelly Nusser	6'1"	179	DB	JR	St. John, KS
15	Tyrone Bolden	5'10"	165	DB	FR	Emporia, KS
16	Monty Smith	6'0"	180	SE	JR	Attica, KS
20	Rudy Thompson	5'9''	160	RB	FR	Kansas City, KS
21	Blake Pierce	5'11"	185	RB	FR	Topeka, KS
22	Bernie Gardenhire	5'9''	155	RB	FR	Emporia, KS
23	John Weaver	5'11"	170	DB	FR	Olathe, KS
24	Roger Erickson	6'1"	198	DB RB	SR JR	Clay Center, KS Burlingame, KS
25	Mike Spade	5'11'' 5'10''	196 186	SE	JR	Holton, KS
26	Stacy Wright	5'11"	184	DB	JR	Olathe, KS
27 30	Joe Murray	5'11"	195	LB	FR	Kansas City, KS
31	Kurt Ream	5'11"	205	RB	JR	Overland Park, KS
32	Ike Diel	5'11"	190	LB	FR	Newkirk, OK
33	Gary Piel	5'10"	192	LB	JR	Topeka, KS
34	Scott Redpath	5'11"	185	LB	FR	Olathe, KS
36	Dean McConville	5'10''	185	DB	FR	Winston, GA
40	Mike Armstrong	5'11"	185	RB	JR FR	Independence, KS Kansas City, MO
42	Travis Yeargans	5'10'' 5'11''	175 194	RB TE	JR	Kansas City, KS
43	Dow Pridey	6'1"	195	RB	JR	Knoxville, TN
44	Mark Poe Bryon Arb	5'10"	195	DB	FR	Melvern, KS
46	Doug Milner	5'10"	195	RB	FR	Eureka, KS
47	Paul Brown	6'0"	176	SE	JR	Bonner Springs, KS
50	Richard Panchookian	6'0"	211	OLB	JR	Hicksville, NY
51	Scott Herrmann	6'1"	202	LB	SO	Herington, KS
52	Scott Diebold	6'0''	187	LB	SO	Overland Park, KS
54	Mike Garrett	6'4"	220	LB	JR	Kansas City, KS Overland Park, KS
55	Ken Hassig	6'2" 6'1"	222 195	LB	SO	Mulvane, KS
56	Jeff Runyan	6'0"	214	C	JR	Lebo, KS
57 58	Ken Thorne Rich Wrobel	6'0''	190	LB	FR	Shawnee, KS
59	Len Henry	6'2"	222	OG	SO	South Bend, IN
60	John Arcidiacono	5'10"	215	NG	SO	Haworth, NJ
61	Grant Gaede	6'3"	222	OT	SR	Hoxie, KS
62	Cord Laws	6'3"	215	OG	SR	Eudora, KS
63	Stan Parker	6'2"	235	OG	FR	Kansas City, KS
64	Moby Cales	6'0"	185 205	OG DT	SO FR	Clay Center, KS Manhattan, KS
65	Greg Miller	6'2'' 6'0''	216	OG	JR	Topeka, KS
66 68	Lawrence Martin Don Stripling	5'10"	220	NG	FR	Shawnee, KS
70	Scott Toon	6'2"	240	OT	JR	Wichita, KS
71	Blair DuPree	6'4"	250	OT	JR	Overland Park, KS
72	Jeff Anderson	6'3"	225	C	SR	Wichita, KS
73	Ken Hagen	6'1"	220	DT	FR	Topeka, KS
74	Mark Huddlestun	6'1"	237	OT	JR FR	Prairie Village, KS Chardon, OH
75	Tim Schussler	6'2'' 6'3''	220 250	DL	FR	Eudora, KS
76	Larry Sturm	6'0''	235	NG	FR	Topeka, KS
77 78	Paul Newman Robert House	6'1"	253	OT	so	Topeka, KS
79	Buck Oshel	6'2"	226	DT	SR	Wellsville, KS
80	Mike Kratochvil	6'4"	185	SE	FR	Manhattan, KS
81	Bill Row	6'1"	195	OLB	SO	Topeka, KS
82	Conrad Poindexter	6'0''	180	TE	FR	Kansas City, KS
83	Craig Hardy	6'0''	160	SE	JR	Kansas City, KS
84	Anthony Williams	6'0''	190	OLB	FR	Kansas City, KS
85	Jeff Scheisser	6'0"	181	DB	JR	Allen, KS Iola, KS
86	Dean Taylor	5'10'' 5'11''	180 185	SE SE	JR FR	Overland Park, KS
87 88	John Rider Todd Taylor	6'0''	203	OLB	SR	Solomon, KS
89	John Shannon	6'0''	198	TE	so	Aiea, HW
03	301111 31141111011	12021	THE PARTY OF	No.		



Charles Lunn



Leon Miller



Greg Garrett



Bill Osbern



Danny Davenport



Dave Hammons



Mark Dean



G. C. Neloms



Marvin Foxx



Jon Ryan



Stove Seeley



Daryl Stark



Greg Lunn



Alvin Robertson



Brent Smothermon



Howard Walker



David Elliott



Clinton Smith



Alan Hedrick



Scott Karr



Cebron Robinson



Willie Brown



John Pringle



Terry Meyers



Steve Fullerton



Curt Kornhaus




Paris Long



Mark Kligore



Nick Motosko



Magic Mirror and Glass Co.

Mirrors

Windows

Table Tops

315 E. 7th

231-1942

Supporting the Gorillas

Cremer's
Monument
Co.

617 S. Bdwy



Kurt Deruy



Max Dorsey



Bret Gosch



T. D. Davis



Kip Nield



Mark McGivern



Jeff Hess



Kris Kehl



Mike Kelley



John Wilholt



Kevin Laforge



Joe Smith



Jeff McCleod



Ivan Vesello



Frank McLaurin



Barry Maxwell



Gary Turner



Jeff Townsend



Tom Beebe



Tom Stringer



Steve Dickey



Bill Antonisse



Willie Crowley



George Lawson



Curt Fletcher

CARSON Oil Company Inc.



231-6495

1601 W 4th

Jim Turner

Certified
Public
Accountant

Public Golf


Countryside
Golf
Course

3 miles west 69 Bypass on Country Club Road 232-9700 Cadillac
Buick
Oldsmobile
Pontiac
GMC Truck

Ronnie Gray Motors

North Hiway 69

1981 Team in Action



1982-83 POM PON SPIRIT SQUAD



Back Row—Sally Combs, Juli Williams, Toni Ala, Carolyn DeBoutez, Michelle Crozier, and Kim Bauder.

Front Row—Ronni Curtis, Deborah Cowan, Rochelle James, Brenda Bonham, Susan Rios and Kristeen Walker.



City National Bank

522 S. Broadway

MEMBER F.D.I.C.

231-8400

Convenience and Economy
For The Best In Service, Comfort,

Choose

Modern Gas Appliances

See your Gas Appliance Dealer
Plumber, Heating Contractor
Or . . .

The Gas Service Co.

118 E. Fourth

ALL SUCCESS
to the
GORILLAS

Crawford
County
Realty

908 S. Bdwy

R. James Bishop, Broker

231-4370

TWO WINNERS

THE GORILLAS
AND
JAYHAWK COAL

Mackie Clemens Fuel Co.

320 N. Locust

A Complete Sympathetic

Funeral Service for Everyone


of Every Creed and

Income

Brenner

Mortuary

114 E. 4th



Clean Energy For Good Living... It Keeps Us On the Run

KG&E people work full-time to be sure you have all the clean electric energy you need.

Add to that millions of dollars invested in new equipment . . . generators, lines, pollution control equipment. It adds up to a big job.

The payoff? There's plenty of power for people in southeast and southcentral Kansas. But — electricity is too valuable to waste. So please use it wisely.





Natural Color Photography

Specialists in Weddings

Miller's Studio

610 E. Jefferson

Dan Farrell

New York
Life Insurance
Co.

Life-Health-Annuities

Kansas
Teachers
Credit
Union

422 N.Bdwy

231-5719

"Where to Find Them"
Retail Hardware Supplies

Ace Hardware

2524 N. Broadway

Pitt-Plastics

Incorporated

1400 Atkinson Ave.

231-4030

Bullock
Jewelers
And
Gifts
Inc.

The Mall

Webber Insurance

S

Tax

Account

Iron Gate Restaurant

Matador Lounge

Swimming Pool

Holiday Inn of Pittsburg

Hiwy 69 North

231-8700

Menghini Brothers Beer Distributors

220 E. McKay

231-7970

Frontenac

Lime and Fertilizer
Pay

Midwest Minerals Incorporated

Girard, Kansas

CB International
Incorporated

1400 Atkinson Ave.

Southeast Kansas Largest Bank

For Your Convenience:

4 Drive-In Windows
Installment Loan Dept-Open 9 to 5
Convenient Parking

The National Bank of Pittsburg

Third and Broadway

231-0600

Member of the National School Supply and Equipment Association

"From the Nursery to the University"

Bowlus School Supply, Co.

201 E. Fifth 1015 N. Broadway

School Division
Sporting Goods Division

231-3450 231-2290

Liberty

Cleaners

1025 E. 4th

231-0420

HAGMAN'S

Your Friendly House of Service Since 1918

Now in our Second-Half Century

Catalog

and

Retail

Sales

J. C. Penney Co., Inc.

202 E Centennial

231-2300

W. S. DICKEY

Clay

Mfg.

Co.

824 E. 4th

231-1400



Rua Insurance Agency

August Rua, Wayne Allai, David Rua

All Pittsburg State University Graduates

1504 N. Bdwy

"Mother's
Only
Competitor"

Harry's Cafe

412 N. Bdwy.

231-9703

In Memory of Brad Bedene

First
State Bank
of Arma

Serving the Area
With Pride
For Many Years

ARMA, KANSAS

Go

Gorillas

Go

Antone
Dobrauc
Investments

Besse Hotel Bldg

231-8604

WIN!

WIN!

WIN!

Pittsburg

Automotive

503 N. Locust

CARNIE & CORA SMITH FOOTBALL SCHOLARSHIP ENDOWMENT

Eldon Danenhauer, Chairman

Since 1979 over 600 persons have contributed to this endowment. Players receiving 1982 Carnie and Cora Smith scholarships are: Tom Beebe, Willie Crowley, Mark Dean, Alan Hedrick, Jeff Hess, Mike Kelley, Danny Davenport, Barry Maxwell, Kip Nield, Bill Osbern, Dan Riley, and Kevin Stewart.

ALUMNI COACH OF THE YEAR

Chuck Smith, a four year letter winner in football at PSU, has been named "PSU Alumni Coach of the Year for 1981-82" by the Lettermen's Association. Chuck is the coach of Pittsburg's Colgan Panthers. The Panthers were 8-1 for the 1981 season.

The former Pitt State quarterback and defensive back was the Stratton award winner in 1971 and 1972. In 1973 he was a team captain as well as being named Most Valuable Player.

His coaching experiences have included: Graduate Assistant Coach at PSU, Assistant Coach at Kansas City Ward and Independence High Schools, and Head Coach at Topeka Hayden and Colgan High Schools.

Savings Invested With Us Helps To Build A Southeast Kansas

First Federal Saving & Loan Association

306 N. Bdwy Pittsburg

1445 Military Baxter Springs

231-4040

316-856-2336

COME IN-LET'S GET BETTER ACQUAINTED



Since 1903

first State Bank and Trust Co.

5th and Broadway / Drive-In at 4th and Walnut

Pittsburg, Kansas 66762

Member FDI

ISA-I CHEVROLET TAKITG CHARGE

This year, we at Chevrolet are going to prove something very important.

We're going to prove that your faith in American ingenuity, technology and skill has not been misplaced.

In the coming months, you'll see that proof in places you may not have checked lately. In our Chevrolet products.

Take a good hard look, this year especially.

You'll discover a Chevrolet that's much more than simply number one in sales.

You'll discover a Chevrolet that's taking charge in providing better, more exciting, affordable products.

Chevrolets built with higher-quality design and assembly procedures.

Chevrolets built with more state-of-the-art production techniques.

Chevrolets with the most advanced automotive technology ever in our history.

Whether or not we become *your* next new car, we want to make you proud that we are *America's* car.

We are USA-1. And USA-1 is taking charge.

